

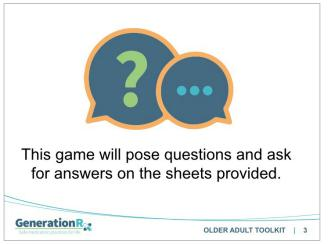
Note to facilitator: Before starting the game, complete these tasks:

- 1. Split the participants into teams of 4-6 people. Ask each team to create a team name.
- 2. Collect the team names and create a space to keep score.
- 3. Distribute a sheet of paper (or ask participants to use their own) to each group to serve as an answer sheet.
- 4. Assign roles among your facilitators. One person should serve as the "host," who will ask the questions, advance the slides, and keep score. A second person should stand among the teams to check answers. If you are presenting by yourself, consider implementing one of these approaches:
 - a. Ask a participant to help check answers.
 - b. Ask groups to "grade and score" their own answers.
- 5. For some questions, answers will vary widely. We want to ensure we are reinforcing accurate answers that connect with our message, even if they do not exactly match the answers indicated in the slide. Use your judgment to decide if an answer is accurate, and thus deemed acceptable to earn points.
- 6. Once you answer the "Final Question," simply continue advancing the slides by using the space bar to complete the activity.

SLIDE 2

Divide into teams of 4-6 participants. Identify a team name. Each team takes turns choosing a category and point value. After the statement is read, each team will write an answer on their answer sheet. Points will be awarded for correct answers only.





<u>Transition:</u> By playing this trivia game we are going to have fun while discussion how you can get the most from your medications and do so safely. This program was developed by the Generation Rx Initiative at The Ohio State University College of Pharmacy, in partnership with The Cardinal Health Foundation.

Note to facilitator: Be sure each group has an answer sheet and an appointed person to write the answers on the sheet.

SLIDE 4

Be Your Own Advocate	Medication Scenarios	Safe Medication Practices	Prescription Drug Misuse	
<u>100</u>	<u>100</u>	100	<u>100</u>	
200	200	200	200	
300	300	300	300	
<u>400</u>	<u>400</u>	400	<u>400</u>	
	Final (Question		
enerationR		OLDER ADULT TOOLKIT		

Note to facilitator: when the slides are in "presentation mode," clicking on a point value will trigger that specific question to appear. After asking the question, reveal the answer by simply clicking the space bar or answer button on the slide. When you are ready to return to this game board, click the link in the upper left corner of each answer slide.

The game categories are:

Your Own Advocate - questions about being an informed user of medications

Medication Scenarios- common questions about medication use

Safe Medication Practices- important information about "safe medication practices for life"

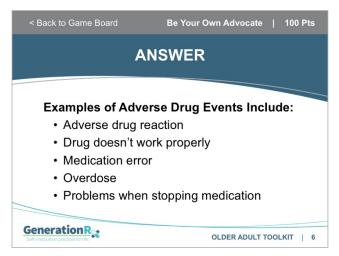
Prescription Drug Misuse- facts about medication misuse in our country and what you can do about it

SLIDE 5



Category: Advocate, 100pts





Answer: Advocate, 100pts

<u>Transition:</u> For the purpose of the trivia game, count your answer as correct if you have any one of these listed to describe an Adverse Drug Event. Most of you probably thought about medication side effects, also called adverse drug reaction.

Facilitator's note: ask the participants, "How many of you thought about the other 4 types of adverse drug event categories?"

Medication errors – either taking the wrong drug, too much of a drug, doubling the daily dose are examples of medication errors

Drug doesn't work properly– drug does not have the desired effect

Problems when stopping medications– side effects that happen when a drug is stopped suddenly Certain medications cannot be stopped suddenly.

Overdose – taking too much medication either on accident or on purpose

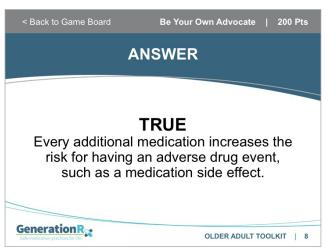
All of these medication related issues are considered Adverse Drug Events.

SLIDE 7



Category: Advocate, 200pts





Answer: Advocate, 200pt

<u>Transition:</u> This is one reason to review your medications with your doctor or pharmacist to make sure there is still a good reason for each medication you are taking.

SLIDE 9



Category: Advocate, 300pts

SLIDE 10



Answer: Advocate, 200pts

<u>Transition:</u> Keeping, updating and sharing your complete medication record is a very important way of communicating with your health care team about ALL the medications that you are taking, including over-the-counter and prescription medications.

It is also useful as it allows your pharmacist to help screen your unique combination of medications for potential drug interactions. When you share your list with your pharmacist, be sure to ask about any drug interactions.





Category: Advocate, 400pts

SLIDE 12



Answer: Advocate, 400pts

Transition: This label can provide you with useful information to see if a product would be safe for you to take with your other medications. It is always wise to first check with your doctor or pharmacist before taking any new medications, including over-the-counter medications.

SLIDE 13



Category: Medication Scenarios, 100pts



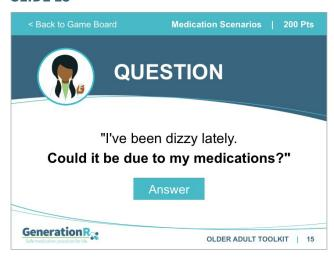


Answer: Medication Scenarios, 100pts

<u>Transition:</u> Your pharmacist is a great resource, especially when it comes to picking a specific over-the-counter product and advising on how to use it properly.

So your pharmacist will know all the medications you are taking, be sure to share your complete medication record with them as you ask for help picking an over-the-counter product.

SLIDE 15



Category: Medication Scenarios, 200pts

SLIDE 16



Answer: Medication Scenarios, 200pts

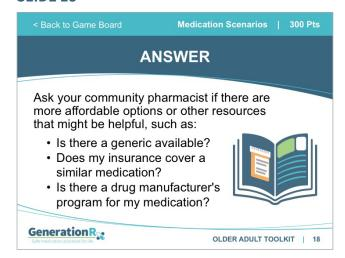
<u>Transition:</u> Medication side effects are important to catch. Your doctor or pharmacist will ask you about the timing of the new symptom to help you figure out if the new symptom is likely medication related.





Category: Medication Scenarios, 300pts

SLIDE 18



Answer: Medication Scenarios 300pts

<u>Transition:</u> Depending on the medication, there might be a few ways the pharmacist could help find a more affordable option:

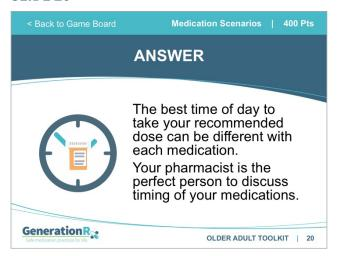
- If your prescription is for a brand-name drug, your pharmacist would know if it is available as a less costly generic.
- Insurance would cover a medication very similar to the one prescribed by your doctor but costs less.
- Most drug manufacturers have programs for supplying needed medications to those who can't afford them – your pharmacist may be able to help.
- The doctor's office or manufacturer's website may have coupons available, usually for brand-name medications.
- Special clinics may be available in your area if you can't afford the care you need. These may have names such as "free clinic" or "charitable pharmacy."
- Your state, county, or city health department may also have programs to help with medication costs.





Category: Medication Scenarios, 400pts

SLIDE 20



Answer: Medication Scenarios 400pts

<u>Transition:</u> This and other questions about the timing of medications are great to discuss with your pharmacist either when you are at the pharmacy or via phone.

Can you tell with this Trivia Game category, we want you to realize what a great resource you have in your community pharmacist?

Facilitator's note: the presentation handout resource has a list of good questions to ask your pharmacist. If you are providing this resource to your audience for this game, it would be good to direct them to this section on the handout at this time.

SLIDE 21



<u>Category:</u> Safe Medication Practices, 100pts





Answer: Safe Medication Practices, 100pts

Transition:

- 1. When prescribed any medication, store it in secure locations such as lockboxes, medication safes, or other lockable spaces.
- 2. Avoid storage places which children and others can easily access, such as purses, backpacks, unlocked drawers, nightstands, or counters.
- 3. Medicine cabinets in the bathroom are not a good place for medications as they are not secure and the heat and humidity from a bath or shower can break down tablets or capsules.

SLIDE 23



Category: Safe Medication Practices, 200pts





Answer: Safe Medication Practices, 200pts

<u>Transition:</u> Once you are finished with a prescription, it is important to safely dispose of the medication. The majority of individuals that misuse prescription medications access them from their family members or friends.

Once finished with a prescription medication, the best options for safe disposal include:

Option #1: place the medication in a drug dropbox. To find a dropbox in your area, visit: rxdrugdropbox.org

Option #2: take advantage of community drug take-back programs that allow the public to bring unused drugs to a central location for proper disposal. Call your local law enforcement agency or ask your pharmacist to see if a take-back program is available in your community.

Facilitator's Note: Click to following slide for Option #3

SLIDE 25



Answer: Safe Medication Practices, 200pts

<u>Transition:</u> If a drug dropbox or a drug take-back event is not available, you can dispose of the medication at home.

Option #3: dispose of the medication at home (steps illustrated on this slide). Before completing these steps, we encourage you to follow any disposal instructions on the prescription label or patient information sheet.

If disposal instructions are not given, complete these three steps:

Step 1: Remove the pills from the original container and mix them with an undesirable substance such as used coffee grounds or kitty litter.

Step 2: Throw away the sealed mixture into the trash.

Step 3: Remove the prescription label and dispose of the empty bottle.


[Note: In general, you should not flush medications down a toilet or drain; however, the FDA still recommends that certain drugs should be disposed by flushing (for a list, visit: www.fda.gov).]





Category: Safe Medication Practices, 300pts

SLIDE 27



Answer: Safe Medication Practices, 300pts

<u>Transition:</u> Medications that require a prescription are safe and effective only when used as instructed and under the supervision of a healthcare provider.

- Instructions are provided to keep us safe. When we don't follow instructions, we increase the likelihood that negative side effects, including developing a dependency on and addiction to some medications, can occur.
- 2. We should always avoid tendencies to self-diagnose and self-prescribe. This includes making decisions related to how much and how often (dose and frequency) you take the medication, as well as the reason for taking the medication.



Category: Safe Medication Practices, 400pts

SLIDE 29



Answer: Safe Medication Practices, 400pts

<u>Transition:</u> Two primary reasons NOT to take a medication prescribed to someone else:

- May interact with other medications you are taking
- May interact with another medical issue you are having

Even if it might seem like a good idea, it is never okay to take another person's prescription medications. This is actually an illegal act in the United States. It would be better for the person to discuss their particular sleep issues with their own doctor to determine the best intervention.

SLIDE 30



Category: Prescription Drug Misuse, 100pts





Answer: Prescription Drug Misuse, 100pts

<u>Transition:</u> Often, interactions with prescription medications and alcohol are due to the sedating effects of alcohol. This can be compounded by medications which also have sedating effects.

If you drink alcohol such as wine, beer, or mixed drinks, discuss the possible affects this might have on your medications with your doctor or pharmacist.

SLIDE 32



Category: Prescription Drug Misuse, 200pts

SLIDE 33



Answer: Prescription Drug Misuse, 200pts

<u>Transition:</u> We define prescription drug misuse as engaging in three key behaviors:

- Taking more of a prescription medication than prescribed
- Taking a prescription medication for a reason different than prescribed
- Sharing or taking someone else's prescription medication

Regardless of the intention or reason, engaging in any of these behaviors is misuse.





Category: Prescription Drug Misuse, 300pts

Drug overdose is the leading cause of accidental death in the United States.

Misuse of prescription medications is often the first step toward the use of illegal drugs like heroin.

SLIDE 35



Answer: Prescription Drug Misuse, 300pts

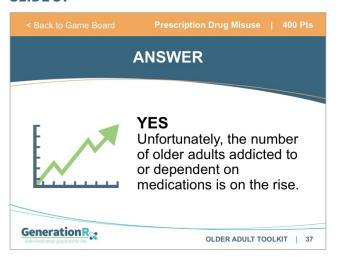
<u>Transition:</u> This is the main reason it is important to safely secure all medications in a lockable space and away from others.

SLIDE 36



Category: Prescription Drug Misuse, 400pts





Answer: Prescription Drug Misuse, 400pts

<u>Transition:</u> Some of the reasons for this trend may be:

- Aging of the Baby Boomer population who grew up with a different perspective on medication use. They are more likely to take medications.
- Harder to recognize and screen for medication misuse so it goes unaddressed
- Frequently prescribed medications for an original good reason but not re-evaluated or stopped
- Various other physical, mental and social issues elevating the risk for misuse

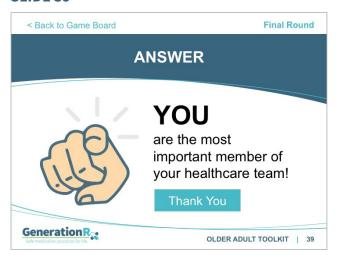
Programs to help older adults with addiction or dependence are available and important as the treatment needs for older adults may be different.

SLIDE 38



<u>Transition:</u> For the final trivia round, complete this statement.

Note to facilitator: read the statement and encourage participants to share their thoughts with the larger group. Advance the slide to summarize the safe medication practices as well as identify resources where older adults can find help.



<u>Transition:</u> You are certainly the most important member of your healthcare team.

- Becoming informed about the medications you take
- Following safe medication practices for life
- Knowing the Risks of Medication Misuse

These are all things you can do to help with safe and effective medication use. It starts with you!!

SLIDE 40







<u>Transition:</u> How can you help others?

- 1. First, you (and others) can learn more about these issues by visiting the 'Learn' section at GenerationRx.org.
- 2. Second, you can share these messages with others. This may consist of discussing these messages with family members and friends, or sharing these messages through peer-to-peer education. Visit our website, GenerationRx. org, to access free, ready-to-use resources designed to educate others. You could present this program or a different activity. You could also present similar educational programs to other audiences, such as teens, using our age-appropriate resources.
- 3. Lastly, if you are concerned about someone you care about, we encourage you open up a conversation. In addition, we've identified resources for helping others at GenerationRx.org.

SLIDE 42



<u>Transition:</u> Does anyone have any questions or comments?

- 1. Before we end, we encourage you to stay connected by following us @TheGenRx on Twitter and Facebook.
- 2. Also, we encourage you to take a survey evaluating today's program at GenerationRx.org. You can find a link to this survey at GenerationRx.org/take-the-survey/. We value your feedback to help us assess the impact of this work and continually improve Generation Rx materials.

Note to facilitator: we encourage you, as the presenter, to also complete this survey. Thank you for advocating safe medication practices in your community!

We also encourage you to share your experience with us. Consider submitting your tips and personal experiences about how you advocate safe medication practices at home or in your community. To do this, visit the 'Contact' section of GenerationRx.org. In this same section, you can also submit any questions you may have regarding how to use these educational resources.

