

**Supplemental** Worksheet

### **Medication Safety Patrol:** Pharmacy Crossword Puzzle

**Generation R** 

Safe medication practices for life



### Synopsis and Instructions

Participants will apply their understanding of safe medication-taking practices and common pharmacy terms by completing a crossword puzzle.

Facilitator

Guide

#### **Materials**

- Pens and Pencils
- One "Crossword Puzzle" per person

#### Answers

Across	Down
3. A person your parents can talk to with questions about medicine. [PHARMACIST]	1. A type of medicine that a doctor prescribes to treat disease or injury. [PRESCRIPTION]
<ol> <li>A substance that is used to treat disease or injury.</li> <li>[MEDICINE]</li> </ol>	<ol> <li>Always examine the medicine to identify instructions and who can take the medicine. [LABEL]</li> </ol>
<ol> <li>Only take medicines when given to you by a trusted</li> <li></li></ol>	5. An UNSAFE place to store your medicines in the bathroom or kitchen. <b>[COUNTER]</b>
7. A SAFE place to store your medicines in the bathroom or kitchen. <b>[CABINET]</b>	8. Always follow the on how to take a medicine. [INSTRUCTIONS]
<ol> <li>Never your medicines with others or take somebody else's medicine. [SHARE]</li> </ol>	
10. Always keep medicines in their original or container. [BOTTLE]	

### **Talking Points**

- Safe storage places for medicine include locked cabinets or high shelves where children cannot reach.
- We should always keep medicines in their original container so that they cannot be mistaken for candy or another medicine.
- Everyone is different, so we should never share medication or take somebody else's medicine. This ensures that medicine will continue to help us, not hurt us.
- It is important to only take medicine from individuals that a parent (or guardian) gives permission. This ensures we take the medicine correctly, allowing it to help us, not hurt us.



Learn more at GenerationRx.org

Follow us @TheGenRx



Lit. No. 5CR16-514361 (11/2016)

Brought to you by:



THE OHIO STATE UNIVERSITY COLLEGE OF PHARMACY



# Generation R Crossword

Safe medication practices for life

**ELEMENTARY** RESOURCES

### **Pharmacy Clues Crossword Puzzle**

### Directions

Complete the crossword puzzle by matching the clues in the table with a word listed in the word bank.

### Across


- 3. A person your parents can talk to with questions about medicine.
- 4. A substance that is used to treat disease or injury.
- 6. Only take medicines when given to you by an
- 7. A SAFE place to store your medicines in the bathroom or kitchen.
- 9. Never \_\_\_\_\_ your medicines with others or take somebody else's medicine.
- 10. Always keep medicines in their original \_\_\_\_\_ or container.

#### Down

Label

- 1. A type of medicine that a doctor prescribes to treat disease or injury.
- 2. Always examine the medicine \_\_\_\_\_ to identify instructions and who can take the medicine.
- 5. An UNSAFE place to store your medicines in the bathroom or kitchen.
- \_\_\_\_\_ on how 8. Always follow the \_ to take a medicine.









Supplemental Worksheet

### Medication Safety Patrol: Prescription Puzzlers

### **Synopsis and Instructions**

Participants will solve a variety of math problems written in the context of pharmacy. Select the worksheet appropriate for the grade level of your students.

### Materials

- Pens or pencils
- Crayons or markers
- One "Prescription Puzzlers" per person

### **Talking Points**

You may elect to discuss with children how pharmacists use math in their profession. Examples include calculating dosages, counting medication to fill a prescription, and calculating how often patients should take their medicine.

Facilitator

Guide



Learn more at GenerationRx.org

Follow us @TheGenRx



Lit. No. 5CR16-514361 (11/2016)

Brought to you by:



THE OHIO STATE UNIVERSITY COLLEGE OF PHARMACY



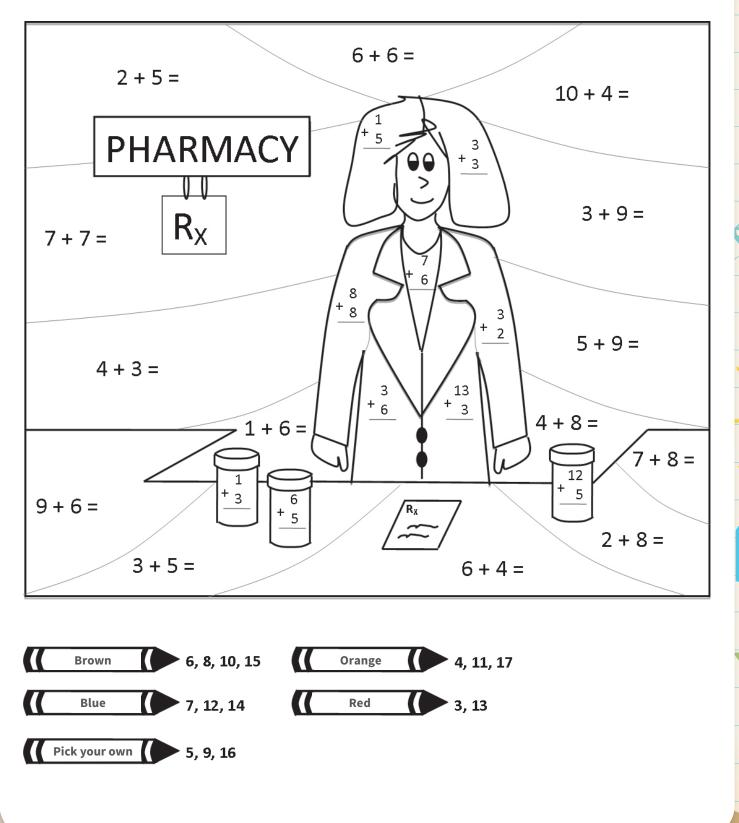


### Generation R Prescription Safe medication practices for life.

**ELEMENTARY** RESOURCES

### **Directions**

Write the sum for each problem. Then, color according to the key at the bottom.



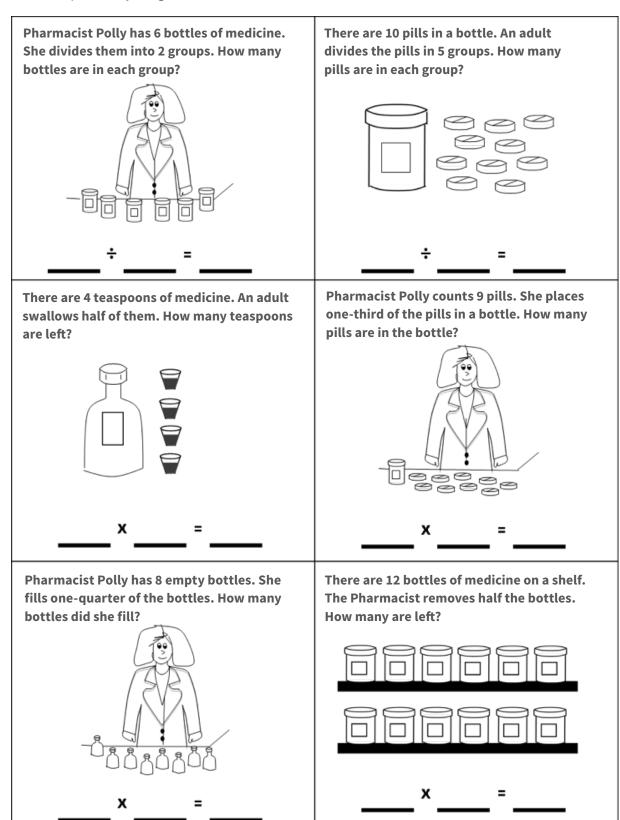
Puzzlers





Directions

Solve each problem by filling in the blanks.



### **ELEMENTARY** RESOURCES

**Supplemental** Worksheet

### **Medication Safety Patrol: Patrol Drawings**

**Generation** R

Safe medication practices for life

### **Synopsis and Instructions**

Participants will create a drawing that raises awareness about the importance of following safe medication-taking practices. Participants are encouraged to include one of the following principles:

- 1. Never share your medicine with others or take somebody else's medicine.
- 2. Keep medicines in their original bottles or containers.
- 3. Always store medicines in safe places within your home.
- 4. Only take medicine from individuals that a parent (or guardian) gives permission.

### **Materials**

- Pens or pencils
- One "Drawing Worksheet" per person

### **Talking Points**

You may ask participants to share with the group (or with yourself) why they elected to draw about the specific principle they selected. For each principle, you could add:

- Principle 1 Everyone is different, therefore sharing your medication with others or taking somebody else's medication may hurt, not help you (or them).
- Principle 2 This prevents medication from being mistaken as candy or another medication.
- **Principle 3** Safe places include locked cabinets or high shelves where children cannot easily reach.
- **Principle 4** This ensures that we are taking medicine according to instructions, allowing it to help us, not hurt us.



Learn more at **GenerationRx.org** 

Follow us @TheGenRx



Lit. No. 5CR16-514361 (11/2016)

Brought to you by:



THE OHIO STATE UNIVERSITY COLLEGE OF PHARMACY





Facilitator

Guide



### **ELEMENTARY** RESOURCES

### Directions

Make a drawing informing your community about the importance of following one of the following safe medication-taking practices:

- 1. Never share your medicine with others or take somebody else's medicine.
- 2. Keep medicines in their original bottles or containers.
- 3. Always store medicines in safe places within your home.
- 4. Only take medicine from individuals that a parent (or guardian) gives permission.







Supplemental Worksheet

## Medication Safety Patrol: Some Things Weren't Meant To Be Shared



### **Synopsis and Instructions**

Participants will apply their understanding of safe medication-taking practices by identifying items that are either safe or unsafe to share with others.

Facilitator

Guide

#### **Materials**

- Pens or pencils
- One "Some Things Weren't Meant to be Shared" worksheet

### **Talking Points**

- While it's nice to share some items (e.g. toys, books), not all items were meant to be shared.
- Everyone is different, so we should never share items made just for you—like medication, toothbrushes, or even your underwear!
- By not sharing medication, this ensures that it will continue to help, not hurt us. Lastly, we should only take medication with permission from a parent or guardian.



Learn more at GenerationRx.org

Follow us @TheGenRx



Lit. No. 5CR16-514361 (11/2016)

Brought to you by:



COLLEGE OF PHARMACY





**ELEMENTARY** RESOURCES

### Directions

Below are items that you might find and use at home. Circle the items that are safe to share with your family and friends. Put an "X" through items that you should not share with others and need to keep for yourself.

